

FEATURES & BENEFITS



28L CAPACITY

Large capacity for ultimate flexibility. The 28L cavity is large enough for the whole family, and finished in stainless steel for easy cleaning.



10AMP PLUG AND LEAD

For easy, fuss-free installation, simply plug the equipped 10A plug into a standard domestic socket to start using your microwave right away.



DIGITAL TIMER

The white LED digital display features a convenient kitchen timer, as well as displaying the remaining program duration and time of day.

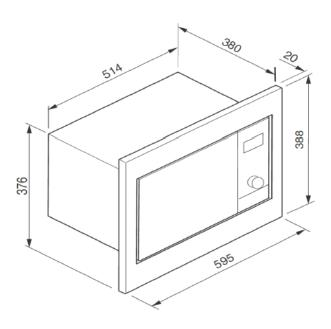


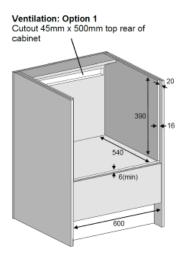
DEFROST SETTINGS

Select Defrost by Time to set a duration up to 95 minutes, or take the guesswork out by using the preset Defrost by Weight function, which automatically adjusts the program duration for ideal results.

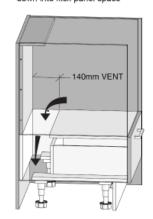








Ventilation: Option 2 140mm x cabinet width vented down into kick panel space



CONTROLS	
Control Type	Knob + Buttons
Timer	White LED
DISPLAY	
Time of Day	Yes
Kitchen Timer	Yes
Child Lock	Yes
FEATURES	
Actual Capacity	28L
Interior Finish	Stainless Steel
Glass Turntable	Yes
Turntable Diamater (mm)	315
Interior Lighting	Yes
Door Handle	Push handle
Door Opening	Side Opening
FUNCTIONS	
Microwave	Yes
30' Quick Start	Yes
Defrost by Weight	Yes
Defrost by Time	Yes
Multi-Stage Cooking	Yes
Speed Cooking	Yes
Auto Cooking Functions	8

INSTALLATION	
Installation Type	Built-in
Flush Fit	Yes
CONNECTION	
Electrical Connection	10A Plug & Lead
Rated Voltage	220 - 240V, 50 - 60Hz
Total Power	1450W
Output Power	900W
DIMENSIONS (W x H x D)	
Carton (mm)	653 x 466 x 500
Product (mm)	595 x 388 x 400
Cut-Out (mm)	600 x 390 x 600
WEIGHT	
Gross (kg)	20.59
Net (kg)	17.95